For more details or to request a walking pack, simply contact the Greenwood Partnership.

- Break Free Greenwood Walks 2
- A Step Forward Walking your Way to Health in Greenwood, Sherwood and Beyond
 Break Free Greenwood Walks

Want to walk somewhere else in Greenwood, Mottinghamshire's Community Forest? A series of free walks cards with maps are available, showing many other sites where you can Get Active.

Getting Active boownssin Greenwood To follow the Robin Hood Way to Kimberley, follow the markers from the Mill Lakes area of the Country Park.

When you're feeling fit, why not try part of the Robin Hood Way? It starts at Nottingham Castle, goes through Bestwood Country Park and many other parks, all the way to Sherwood Forest. Take through the Country Park, up Lammins Lane towards Papplewick. Follow the markers with the towards Papplewick. Follow the markers with the bow and arrow signs.

The Robin Hood Way (168km, 105 miles)

Longer Walking Routes Starting from the Country Park

• The circular route round the Big Wood, to Alexandra Lodge and back via the woodman's path is around 4km (2 1/2 miles)

• The circular route around the Mill Lakes is around 3.6 km (2 $^1/_4$ miles) – be careful on roads on this walk.

• The one-way route to Bestwood Lodge Drive is also around 3.2 km, (2 miles)

• The route around the reclaimed colliery area is around 3.2 km, (2 miles)

From the car park on Park Road in Bestwood Village:

There are several short, fairly flat walks from the Park Road car park, and a longer route (3 miles) around the base of the Pit Tip, along the Sustrans Route to Mill Lakes, returning by the same route or following the Robin Hood Way. Other paths are steeper and can be muddy and uneven.

If you don't know the park well, keep to the signed routes and avoid the many smaller paths you may see.

There are many paths and tracks at Bestwood country Park, with signs indicating how long, on average, it would take walkers to get to various locations in the park.

Walking Routes at Bestwood Country Park

Nottinghamshire County Council produces a booklet called 'Cycling in Nottinghamshire' or go to www.nottinghamshire.gov.uk (Tel 0115 977 4585) for more information.

Vicar Water Country Park, Sherwood Forest Country Park or even Clumber Park, following the Sustrans National Cycle Route 6, (Dover to Inverness route) For more details go to www.sustrans.org.uk (Tel 0117 929 0888)

Cycling is allowed in the Country Park and is well placed on the National cycle network. Although the use of woodland for off road cycling is not permitted as this degrades the habits other park users come here to enjoy. If you're fit, you could ride as far as Hucknall, Newstead, Sherwood Pines Forest Park,

Cycling is a great way to get active. Start with a short ride at first and gradually build up to 30 minutes cycling 4 or 5 times a week.

Cycle Routes from Bestwood Country Park

Greenwood Community Forest



Park Life Activity Sites

- 1 Bestwood Country Park
- 2 Sherwood Forest Country Park3 Sherwood Pines Forest Park
- 4 Vicar Water Country Park
- 5 Kings Mill Reservoir6 Bull Farm Park
- 7 Bramcote Hills Park

Greenwood is set in 161 square miles of west
Nottinghamshire from Mansfield in the north to
Nottingham in the south, and from Eastwood in the
west to Farnsfield in the east. It joins historic Sherwood
Forest in the northeast and curves round to
Attenborough in the southwest.

With a working partnership the Community Forest is transforming the local landscape to make it a greener and healthier place to be. We are creating green spaces around towns for recreation and sport, providing new habitats for wildlife, making outdoor classrooms for environmental education and much more on the doorsteps of over a million people living in and around the towns of Nottinghamshire.

These new green spaces are right in the heart of communities and are used for informal recreation such as walking, cycling and enjoying nature. Funding for the Park Life project from Sport England via the Big Lottery Fund has meant that we can offer a programme of activity to suit groups, schools and individuals and encourage people to continue to use the sites for physical activity.

Greenwood Community Forest, 1-3 Diamond Avenue, Kirkby-in-Ashfield, Notts, NG17 7GN

Tel: 01623 758231

Email: greenwood@nottscc.gov.uk
Web: www.greenwoodforest.org.uk

Bestwood Country Park - How to Find Us

Bestwood Country Park

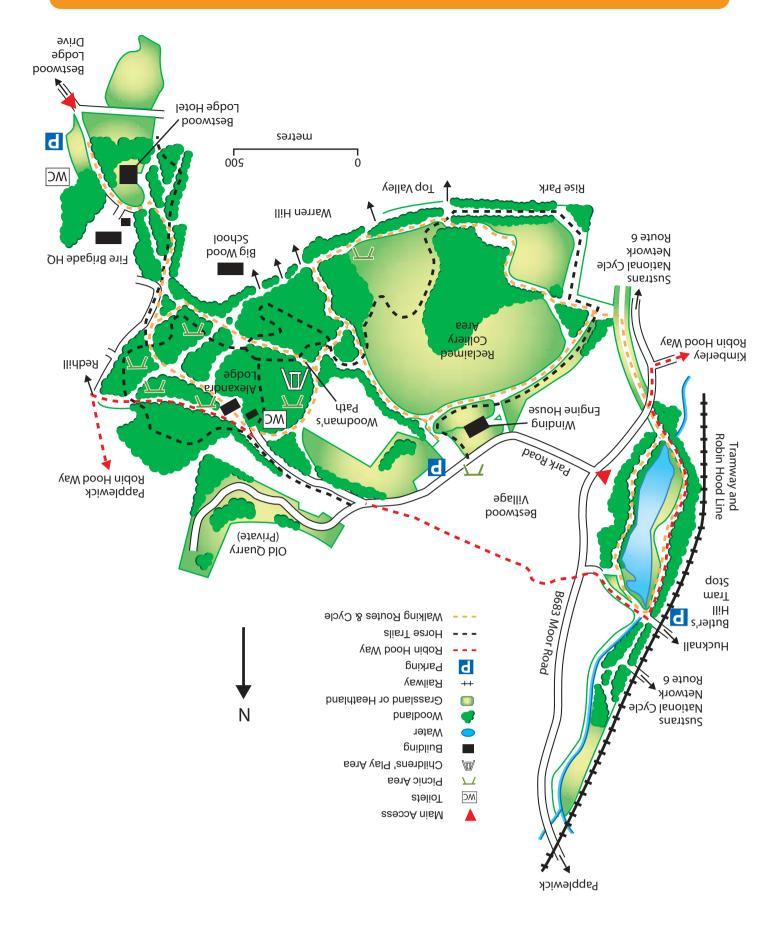
Rangers' Office, Alexandra Lodge, Northern Drive, Park Road, Bestwood Village, Nottingham NG6 8UH

Tel: (Rangers' Office) **0115 927 3674 bestwood.country.park@nottscc.gov.uk**

The main (free) car parks are on Park Road, Bestwood Village (for Mill Lakes and Country Park) and Bestwood Lodge Drive off Oxclose Lane, Arnold (for orienteering course and Country Park).

Travel Hotline Tel: **0870 6082608**

Keep a diary of your walks, time how long it takes you and try to increase your speed each time. Alternate gentle walking with short stretches of brisk walking, gradually increasing the time.



Getting Active in Greenwood Community Forest

Getting Active will...

- lower your blood pressure
- control your weight
- strengthen your heart and lungs
- lower your cholesterol level
- help you cope with pain
- relax your mind, aid your sleep
- improve your mood and help you concentrate
- make your bones stronger
- make your whole body work better

















at Bestwood Country Park











Prepare to Get Active

- Wear sensible shoes or walking boots. Wear comfortable clothing to suit the weather and an extra top at the start, so you can remove clothing as you warm up. Never exercise when you are ill or if you have a cold, and stop if you start to feel unwell, dizzy or so breathless you can't talk.
- Fill in the diary to show how you've improved and set yourself new targets as you work your way to fitness.
- Warm up first with exercises, then start with a gentle pace for 2-5 minutes, gradually increase the pace and the length of accelerated exercise, and decrease the amount of slower paced exercise. After 4 weeks or so, you are aiming for a ten minute increased exercise period within each 30 minute workout, 5 times a week. You can increase this as you get fitter. Slow down to a minimum pace when you're 5 minutes away from being back to the start, to cool down again, and do some stretching exercises to help prevent injury and strains.
- If you are cycling for the first time, make sure your bike is the right size and roadworthy; call in at your local cycle shop for a bike check. Begin riding somewhere quiet, away from main roads and wear bright or reflective clothing and a helmet. Gradually work up to longer and more frequent rides.

Exercising in the Park

You don't need special equipment to get fit in the park. Just use the things you find there to help you create your own fitness trail. Benches can be used for many stretching and strengthening exercises.

Always check with a doctor before you start an exercise programme. The exercises shown here are examples of how you could use a simple park bench during your 30 minute routine at the park. If you are not sure how to do the exercises shown, join an exercise class at your local Leisure Centre and learn how to do them properly.

Read 'Prepare To Get Active' to find out when to fit the stretches into your routine to help benefit your flexibility and to prevent muscle strains.

Abs = Stomach Muscles

Exercise 1: Front Raise, Overhead Press and Bicep Curl



Front Raise: Sit on bench, abs in and spine straight. Hold water bottle in right hand and raise arm up to shoulder level. Hold 2 seconds and repeat other side.



Overhead Press: Hold water bottle in right hand, elbow bent, and extend arm overhead. Repeat other side.



Bicep Curl: Hold water bottle in right hand and, with abs in and spine straight, curl bottle towards shoulder. Repeat other side.

Exercise 2: Leg Extension, Hip Flexion and Inner Thigh



Leg Extension: Sit on bench, abs in. Extend left leg until level with hip. Hold for 2 seconds, repeat other side.



Hip Flexion: Sitting on bench, lift left foot off the floor a few inches, knee bent. Hold for 2 seconds and repeat other side.




Inner Thigh: Place full water bottle between knees and, keeping abs in, squeeze bottle gently. Repeat.

Exercise 3: Bench Squat and Tricep Dips



Bench Squat:
Periodically while sitting,
lift your bottom off the
seat and hover over
bench for 2-3 seconds.
Stand up and repeat.



bips: Make sure bench is stable and place hands next to hips. Move hips in front of bench and bend elbows, lowering body until elbows are at 90 degrees. Repeat.



Exercise 4: Standing Leg Exercises

Standing Hip Flexion: Stand with abs in, spine straight. Lift leg up until level with hip. Hold for 2 seconds, repeat other side.



Leg Lift: In same starting position as left, lift left leg straight out to the side a few inches off the floor. Hold for 2 seconds, repeat on the other side.

Exercise 5: Stretches for Your Wrists and Arms



Wrist Stretch: Extend arm in front, palm up and grab fingers with other hand. Gently pull hand down to stretch the forearm. Repeat other side.



Wrist & Forearm: Press hands together in front of chest, elbows bent and parallel to the floor. Gently bend wrists to the right and left.



Exercise 6: Abs (stomach muscles)

Abs: Sit on the edge of bench, arms extending in front. Keeping back straight, contract the abs and slowly lower torso towards back of bench. Hold for 2-3 seconds and repeat.



Curls: Cross arms over chest and sit up straight. Contract abs and curl shoulder towards hips, pulling abs in. Hold for 2 seconds and repeat.

4 Week Log

Start week 1 by recording your normal daily exercise from walking the dogs to digging your garden. The aim of the log is to help you achieve the recommended 30 minutes exercise five times a week. Make sure you read 'Prepare To Get Active' before starting and follow the basic instructions for what your 30 minute sessions should include.

Below is an example of a typical routine:

Week	Mon	Tues	Wed	Thurs	Fri	Sat	Sun
Normal Routine	Walk the dog		Take the lift at work			Kids visit park on bikes	
Goal	Minimu <mark>m</mark> 30min <mark>s</mark>		Take the stairs			Go with kids & do a cycle route	
Exercise Type	Walking		Aerobic exercise			Cycling	
Week	Mon	Tues	Wed	Thurs	Fri	Sat	Sun
Week 1							
Normal Routine							
Goal							
Exercise Type							
Week 2							
Goal							
Exercise Type							
Week 3							
Goal							
Exercise Type							

Get Active by Orienteering

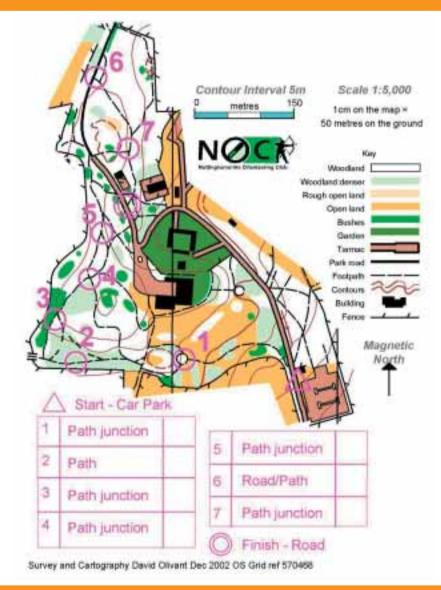
Orienteering is a sport anyone can do. It's a mixture of cross-country running (or walking), and finding your way to 'control' points by using a map. Each control point is marked with its number and a letter you copy down to prove you've been there. If you know how to use a compass that will help you find your way more easily.

Courses vary in difficulty and you can try more difficult ones as you get fitter and improve your map-reading.

The course shown here at Bestwood Park is a fairly easy one on roads and woodland paths, some of which can be slippery in wet conditions. It has 7 control points and is about 1.2 km (3/4 mile) long.

The start of the course is in the Bestwood Lodge Drive car park, marked on the map by a pink triangle. The numbered control points are marked on the map at the centre of a pink circle, with a number by the side. The end of the course is marked by two pink concentric circles.

Copy down the letters you find at the control points in the boxes below



Why not try another orienteering course if you enjoyed this one? Sherwood Forest, Sherwood Pines, and Vicar Water Country Park all have permanent courses.

If you'd like to find out more about orienteering, visit the Nottinghamshire Orienteering Club website at www.noc-uk.org.uk

Don't like exercising alone?

It's often more fun to walk in a group and it can help you keep going! There are 'Walking the Way to Health' groups that walk regularly at Bestwood Country Park and other local areas. Their routes are led by trained volunteers, are suitable for all ages and abilities and they welcome new walkers.

Join the Rangers! Activities will include Bestwood Country Park health walks, volunteer tasks and guided walks.

For more information on the events programme or to request a brochure, please email Marilyn Louden at marilyn.louden@nottscc.gov.uk, or call her on 0845 330 4214.

Why not try cycling the Nottinghamshire County Council Rural Rides Scheme? It offers something for everyone, even if you haven't cycled for years and want to simply get out and get active, rural rides can accommodate you. Meet new people or you can participate with friends and family.

For more information on your local walking groups or rural rides contact the Greenwood Community Forest Team details on back page.